

DFPMU-DP

Floating Point Coprocessor Double Precision

ver 3.03

OVERVIEW

DFPMU-DP is a Floating Point Coprocessor, designed to assist CPU in performing the floating point mathematic computations. DFPMU-DP directly replaces C software functions, by equivalent, very fast hardware operations, which significantly accelerate system performance. It doesn't require any programming, so it also doesn't require any modifications made in the main software. Everything is done automatically during software compilation by the DFPMU-DP C driver.

DFPMU-DP was designed to operate with DCD's DP8051, but can also operate with any other 8-, 16- and 32-bit processor. Drivers for all popular 8051 C compilers are delivered together with the DFPMU-DP package.

DFPMU-DP uses the specialized CORDIC and standard algorithms to compute math functions. It supports addition, subtraction, multiplication, division, square root, comparison, and trigonometric functions: sine, cosine, tangent and arctangent. It has builtin conversion instructions from integer type to floating point type and vice versa. The input numbers format is according to IEEE-754 standard. DFPMU-DP supports double and single precision real numbers, 8-bit, 16-bit and 32-bit integers. DFPMU-DP is prepared to use with 8-, 16- and 32-bit processors. Each floating point function can be turned on/off at configuration level providing the flexible scalability of DFPMU-DP module. It allows save silicon space and provides exact configuration required by certain application.

DFPMU-DP is a technology independent design that can be implemented in a variety of process technologies.

APPLICATIONS

- Math coprocessors
- DSP algorithms
- Embedded arithmetic coprocessor
- Fast data processing & control

All trademarks mentioned in this document are trademarks of their respective owners.

KEY FEATURES

- Direct replacement for C double, float software functions such as: +, -, *, /,==, !=,>=, <=, <, >
- Configurability of all available functions
- C interface supplied for all popular compilers: GNU C/C++, 8051 compilers
- No programming required
- IEEE-754 Double precision real format support – double type
- IEEE-754 Single precision real format support – float type
- 8-bit, 16-bit 32-bit and 52-bit integers format supported – integer types
- Flexible arguments and result registers location
- Performs the following functions:
 - FADD, FSUB addition, subtraction
 - FMUL, FDIV multiplication, division
 - FSQRT square root
 - FXAM examine input data
 - FUCOM comparison
 - FSIN, FCOS sine, cosine
 - FTAN tangent
 - FATAN arctangent
 - FCLD, FILD 8-bit, 16-bit integer to double
 - FLLD, FELD 32-bit, 52-bit integer to double
 - FCST, FIST double to 8-bit, 16-bi integer
 - FLST, FEST double to 32-bit, 52-bit integer
 - FFLD float to double
 - FFST double to float
- Exceptions built-in routines
- Masks each exception indicator:
 - Precision lack PE
 - Underflow result UE
 - Overflow result OE
 - Invalid operand IE
 - Division by zero ZE

• Denormal operand DE

All trademarks mentioned in this document are trademarks of their respective owners.

- Fully configurable
- Fully synthesizable, static synchronous design with no internal tri-states

DELIVERABLES

- Source code:
 - VHDL Source Code or/and
 - VERILOG Source Code or/and
 - ♦ Encrypted Netlist or/and
 - ◊ plain text EDIF netlist
- VHDL & VERILOG test bench environment
 - Active-HDL automatic simulation macros
 - NCSim automatic simulation macros
 - ModelSim automatic simulation macros
 - ◊ Tests with reference responses
- Technical documentation
 - Installation notes
 - HDL core specification
 - ◊ Datasheet
- Synthesis scripts
- Example application
- Technical support
 - IP Core implementation support
 - 3 months maintenance
 - Delivery the IP Core updates, minor and major versions changes
 - Delivery the documentation updates
 - Phone & email support

LICENSING

Comprehensible and clearly defined licensing methods without royalty fees make using of IP Core easy and simply.

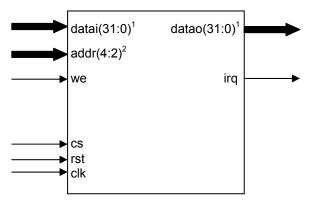
<u>Single Design</u> license allows using IP Core in single FPGA bitstream and ASIC implementation. It also permits FPGA prototyping before ASIC production.

<u>Unlimited Designs</u> license allows using IP Core in unlimited number of FPGA bitstreams and ASIC implementations.

In all cases number of IP Core instantiations within a design, and number of manufactured chips are unlimited. There is no time of use limitations.

- Single Design license for
 - VHDL, Verilog source code called <u>HDL</u> <u>Source</u>
 - Encrypted, or plain text EDIF called <u>Netlist</u>
- Unlimited Designs license for
 - HDL Source
 - Netlist
- Upgrade from
 - Netlist to HDL Source
 - Single Design to Unlimited Designs

SYMBOL



PINS DESCRIPTION

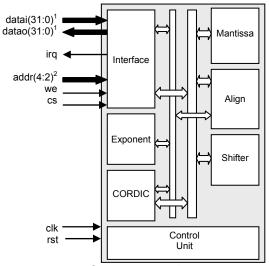
PIN	TYPE	DESCRIPTION
clk	Input	Global system clock
rst	Input	Global system reset
cs	Input	Chip select for read/write
datai[31:0] ¹	Input	Data bus input
addr[4:2] ²	Input	Register address to read/write
we	Input	Data write enable
datao[31:0]1	Output	Data bus output
irq	Output	Interrupt request indicator

- 1 data bus can be configured as 8-, 16- or 32- bit depends on processor's bus size
- 2 address bus is aligned to work with 8- (3:0), 16-(3:1) or 32- (4:2) bit processors

BLOCK DIAGRAM

Mantissa – performs operations on mantissa part of number. The addition, subtraction, multiplication, division, square root, comparison and conversion operations are executed in this module. It contains mantissas and work registers.

CORDIC – performs trigonometric operations on input data. The sine, cosine, tangent and arctangent operations are executed in this module. It contains three work registers.



Exponent – performs operations on exponent part of number. The addition, subtraction, shifting, comparison and conversion operations are executed in this module. It contains exponents and work registers.

Align – performs the numbers analyze against IEEE-754 standard compliance. In-

All trademarks mentioned in this document are trademarks of their respective owners.

formation about the data classes are passed as result to appropriate internal module.

Shifter – performs mantissa shifting during normalization, denormalization operations. Information about shifted-out bits are stored for rounding process.

Control Unit – manages execution of all instructions and internal operation required to execute particular function.

Interface – makes interface between external device and DFPMU-DP internal 32-bit modules. It contains data, control and status registers. It can be configured to work with 8-, 16- and 32-bit processors.

PERFORMANCE

The following table gives a survey about the Core area and performance in the AL-TERA® devices after Place & Route (all key features have been included):

Device	Speed grade	Logic Cells	F _{max}
CYCLONE	-6	7070	77 MHz
CYCLONE-II	-6	7080	68 MHz
STRATIX	-5	7070	82 MHz
STRATIX-II	-3	5290	109 MHz
	-		-

Core performance in ALTERA® devices

DFPMU-DP floating point instructions performance has been compared to standard C library functions delivered with every commercial C compiler. Each program was executed in the same system environments. Number of clock periods were measured between input data loading into work registers and output result storing after operation.

The results are placed in table below. Improvement has been computed as number of: (NIOS-II CLK) divided by (NIOS-II+DFPMU-DP CLK), required to execute particular instruction.

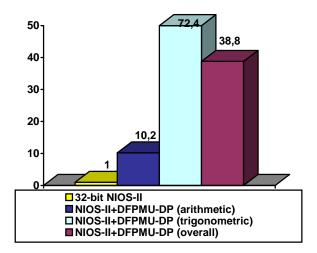
IEEE-754 FP Instruction	Improvement
Addition	12.0
Subtraction	11.7
Multiplication	10.6
Division	15.0
Square Root	21.5
Sine	52.0
Cosine	60.8
Tangent	97.9
Arcs Tangent	78.7
Average speed improvement:	38.3

More details are available in core documentation.

The following table gives a survey about the 32-bit NIOS-II+DFPMU-DP performance compared to 32-bit NIOS-II.

Device	Improvement
NIOS-II	1.0
NIOS-II+DFPMU (arithmetic)	14.1
NIOS-II+DFPMU (trigonometric)	72.4
NIOS-II+DFPMU (overall)	38.8

All trademarks mentioned in this document are trademarks of their respective owners.



All trademarks mentioned in this document are trademarks of their respective owners.

http://www.DigitalCoreDesign.com http://www.dcd.pl

Copyright 1999-2007 DCD – Digital Core Design. All Rights Reserved.

CONTACTS

For any modification or special request please contact to Digital Core Design or local distributors.

Headquarters:

Wroclawska 94

41-902 Bytom, POLAND

e-mail: info@dcd.pl

tel. : +48 32 282 82 66

fax :+48 32 282 74 37

Distributors:

Please check http://www.dcd.pl/apartn.php